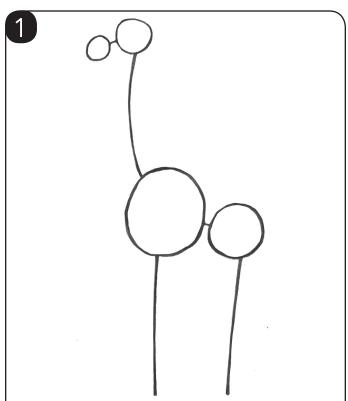


The easy way to DRAW YOUR OWN GIRAFFE



First we need our shape. Remember to do these lines softly in pencil so you can rub them out later. Can you see a giraffe yet?



Now let's draw around the shapes to get the outline of our giraffe. Take your time, there's no rush! Right, nearly done! Let's add some spots and give it a tail!



Well done, you drew a giraffe! Gosh, doesn't it look happy. Now you can colour it in!



Artwork by Rachel du Raan